NBN Co Full Year Results

28 August 2014

This document sets out NBN Co's proposals in respect of certain aspects of the National Broadband Network. The contents of this document represent NBN Co's current position on the subject matter of this document. The contents of this document should not be relied upon by our stakeholders (or any other persons) as representing NBN Co's final position on the subject matter of this document, except where stated otherwise. NBN Co's position on the subject matter of this document may also be impacted by legislative and regulatory developments in respect of the National Broadband Network. All prices shown in this document are exclusive of GST.




National Broadband Network

Bill Morrow

Chief Executive Officer



- Universal access to broadband
- Competition and consumer choice
- Speeds and capacity
- Value



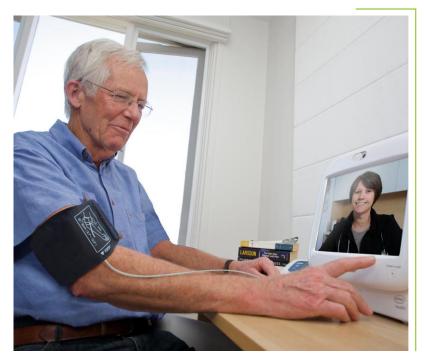
FY14 progress

National Broadband Network

- Doubled premises ready for service
- Tripled end users
- Quadrupled revenue



- Conflicts resolved
- FTTB/N trials
- Interim Satellite Solution
- Long Term Satellite and Fixed
 Wireless
- Company culture



Our culture

National Broadband Network

- Transformation
- Governance
- Process management
- Structure

"Premises passed" to

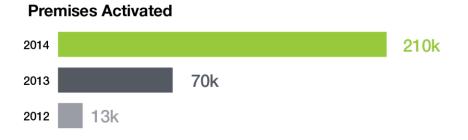
"Premises connected"

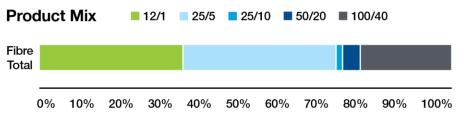


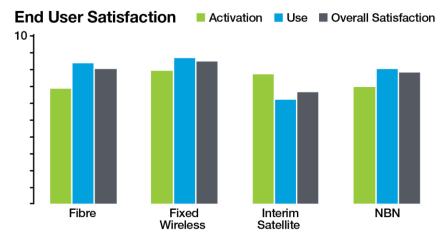
- 1. Introductory remarks
- 2. Customers Bill Morrow
- 3. Network **Greg Adcock**
- 4. Financials Stephen Rue
- 5. The year ahead
- 6. Questions


End-user experience











Data Consumption

Our customers













Great People, Great Service.













































































































Customer Experience Metric

National Broadband Network

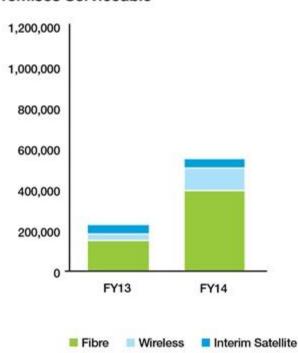
Greg Adcock Chief Operating Officer



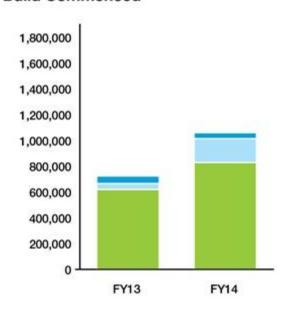
Key network data

National Broadband Network

Premises Serviceable



Build Commenced



- FY15 construction program agreed with Delivery Partners
- Work packages issued in contiguous geographies
- Commercial disputes no longer impeding construction progress
- Increased focus on connecting premises to Service Class 2



Fixed Wireless

National Broadband Network

- Total 1,005 sites acquired includes 145 during the quarter
- Total 457 sites integrated includes 126 during the quarter
- 222 base stations built ready to activate




Long Term Satellite

National Broadband Network

- Payload reference performance testing for NBN 1A complete, confirms theoretical performance predicted through initial modelling
- Construction complete at 7 of the ground stations and is well underway at the remaining 3
- Contract with Ericsson for Fixed Wireless and Satellite Network Operations



- 8 MDU sites selected in Victoria to participate. First services activated on 20 March 2014. Total of 50 orders activated
- Average speeds experienced above 100 Mbps downstream / 45 Mbps upstream with little variation between services




Pilot

- 10 nodes in Woy Woy NSW
- Initial speed results vary between 95-97 Mbps downstream / 28-34 Mbps upstream
- Survey work in Epping VIC

Deployment Program

- Construction commences in September with the first three areas of Belmont NSW to be handed over in December 2014
- Majority of 1000 nodes to be handed over by end June 2015
- FY15 commercial launch



- Telstra and Optus discussions progressing with scope and timelines being locked down
- RFP for CMTS released. Initial presentations from key vendors completed on 25 August 2014
- Development work is underway for outside plant and equipment RFP

UNCLASSIFIED

MTM capable, stimulated industry

National Broadband Network

Three interrelated activities required:

Secure Mobilise Align business

National Broadband Network

Stephen Rue

Chief Financial Officer



Summary Financials

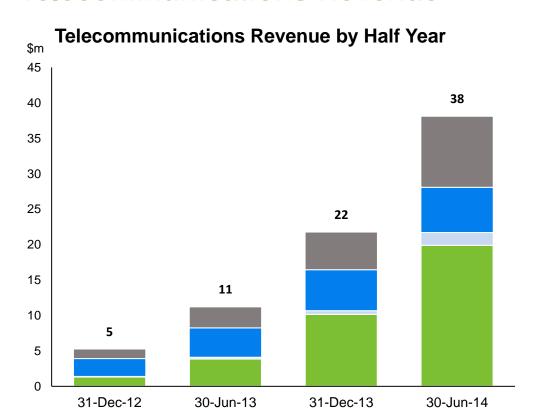


\$m	30-Jun-12	30-Jun-13	30-Jun-14
Total Revenue	2	17	61
Operating Expenses	(509)	(749)	(1,065)
EBITDA	(507)	(732)	(1,004)
EBIT	(581)	(929)	(1,439)
Total Assets	2,467	5,519	9,468
Contributed Equity	2,832	5,228	8,418



Telecommunications Revenue



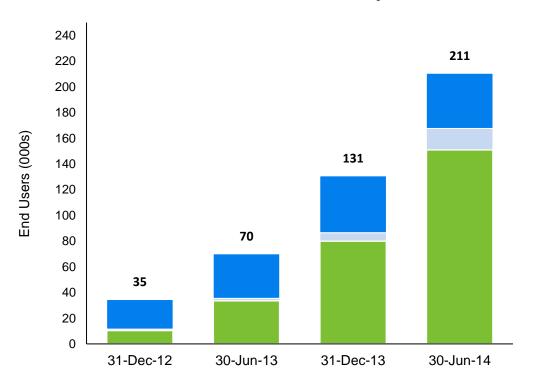


	Full Year	
\$m	30-Jun-13	30-Jun-14
CVC/NNI	4	15
Satellite AVC	7	12
Wireless AVC	0	2
Fibre AVC	5	31
Total	16	60

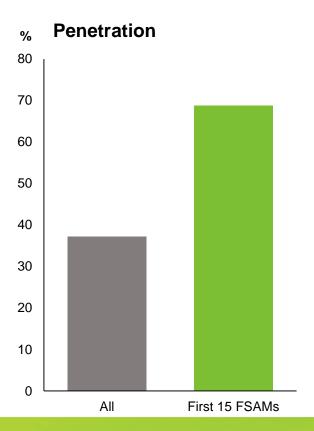
Active End Users

National Broadband Network

Cumulative Active End Users by Half Year



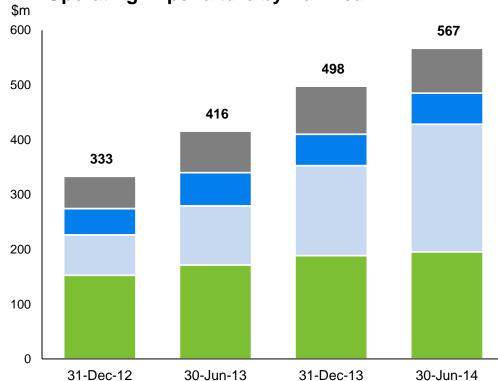
	As at		
Cumulative End Users	30-Jun-13	30-Jun-14	
Satellite	34,640	42,948	
Fixed Wireless	1,874	16,553	
Fibre	33,586	151,127	
Total	70,100	210,628	
ARPU	\$37	\$37	



Operating Expenditure







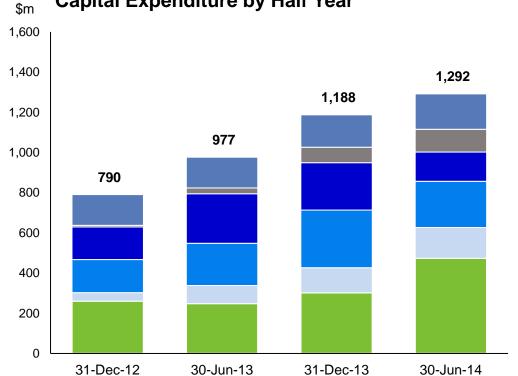
	Full Year	
\$m	30-Jun-13	30-Jun-14
Other	134	170
IT & Software Costs	109	114
Direct Telecom Costs	182	397
Employee Expenses	324	384
Total	749	1,065

NBNCo Bringing broadband to life

Capital Expenditure





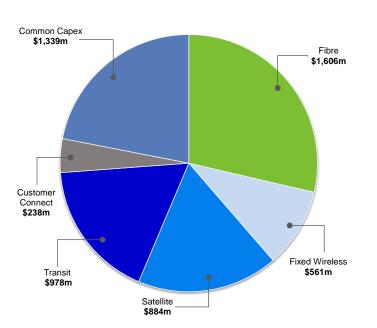


	Full Year		
\$m	30-Jun-13	30-Jun-14	
Common Capex	306	337	
Customer Connect	37	190	
Transit	409	382	
Satellite	374	517	
Fixed Wireless	132	278	
Fibre	509	776	
Total	1,767	2,480	

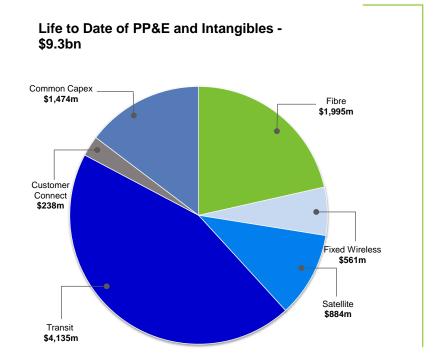
Capital Expenditure

National Broadband Network

Life to Date Capital Expenditure - \$5.6bn

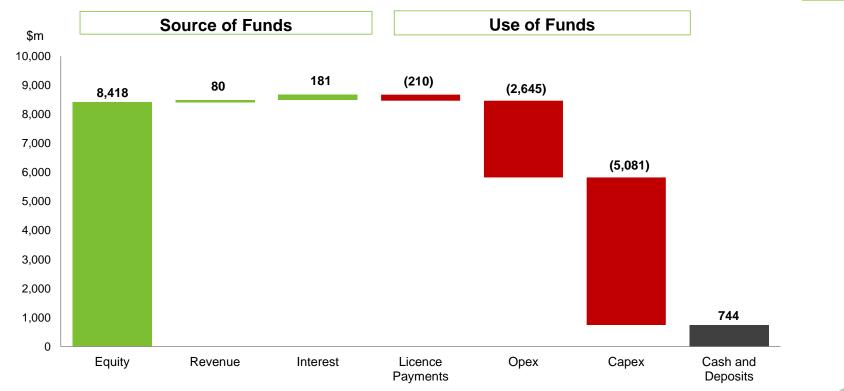


Assets under **Finance** Lease + \$3.4bn Gifted **Assets** + \$0.2bn Other + \$0.1bn



Life to Date Cash Flow





National Broadband Network

Bill Morrow

Chief Executive Officer



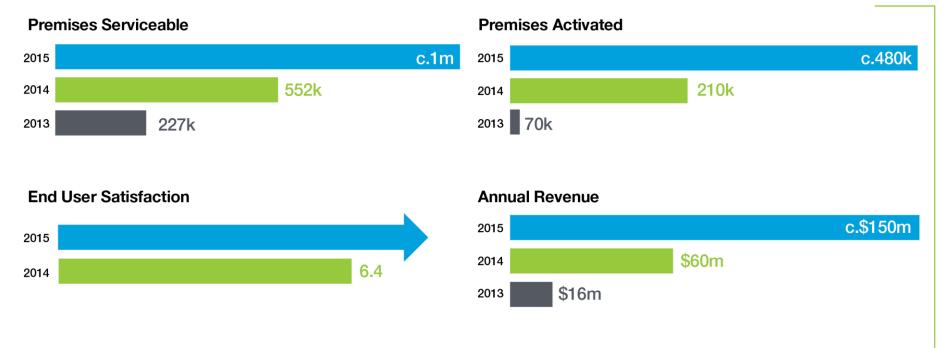
Our focus



8 Million satisfied families and businesses **Economic** All premises **Products &** Internal serviceable efficiency services culture Government Cost per Motivated **ARPU Equity & IRP** premises employees

2015 targets





National Broadband Network

Questions and Answers





Bringing broadband to life